



It defines the legendary work ethic, capability and toughness of Ford Super Duty® pickups. From F-250 to F-450, XL to LIMITED, our impressive array of powertrains, equipment and features lets you build a perfect truck for your line of work. You have our name on it. This year, **newly available SYNC® 4 features a larger 12" touchscreen** and is the smartest version of SYNC ever. An available new **XLT Black Appearance Package** adds more choice at the beginning of the lineup. Plus, the available **TREMOR™ Off-Road Package** upfits Super Duty for adventures far beyond the job site. Our dedication to Built Ford Tough® fundamentals has produced this: our most capable heavy-duty pickup. And this: F-Series.® America's best-selling trucks!

7,850 LBS.

45,300 LBS.

BEST-IN-CLASS
475

MAX, AVAII ABI F PAYI OAD3

MAX. AVAILABLE GCWR⁴

MAX. AVAILABLE HORSEPOWER5

37,000 LBS.MAX. AVAILABLE TOWING⁶

BEST MAX. AVAILABLE CONVENTIONAL TOWING?

24,200 LBS.

1,050 LB.-FT.
MAX. AVAILABLE TORQUE⁵

IN THE CLASS

F-450 LIMITED CREW CAB 4x4. Star White Metallic Tri-coat. 5th-Wheel/Gooseneck Trailer Tow Prep Package. Available equipment. (Max. Payload 4,847 lbs., Max. Conventional Towing 24,200 lbs., Max. Gooseneck Towing 30,800 lbs., and Max. GCWR 43,500 lbs.)

1. Best-selling trucks for 44 years based on 1977-2020 CY total sales. 2. Class is Full-Size Pickups over 8,500 lbs. GVWR. 3. Max. payload of 7,850 lbs. available on F-350 DRW Regular Cab Long Box 4x2 with 6.2L engine and available F-350 Gas Heavy-Duty Payload Package (not shown). Max. payload varies and is based on accessories and vehicle configuration. See label on door jamb for carrying capacity of a specific vehicle. 4. Max. GCWR of 45,300 lbs. on F-450 Regular Cab (not shown). 5. Max. horsepower and torque based on 6.7L Power Stroke® V8 Turbo Diesel. 6. Max. gooseneck tow rating of 37,000 lbs. available on F-450 Regular Cab 4x2 with diesel engine (not shown). Max. towing varies based on cargo, vehicle configuration, accessories and number of passengers. 7. Max. conventional tow rating of 24,200 lbs. available on F-450 Crew Cab with diesel engine. Max. towing varies based on cargo, vehicle configuration, accessories and number of passengers. 8. Additional charge.

Horsepower, torque, payload and towing are independent attributes and may not be achieved simultaneously. Vehicle imagery throughout this brochure may be computer-generated and may include available and aftermarket equipment.

Important information regarding availability. You may have heard the auto industry is experiencing a combination of high demand and global supply-chain constraints. This means our ability to build new vehicles with some features may not be available. We're doing everything we can to innovate our way through this and meet the demand for new Ford vehicles. We will continue to provide updates as we have them or you can contact your Ford Dealer for additional assistance.

LEADERSHIPWHERE IT COUNTS.

BEST-IN-CLASS

Best Available Diesel HP – 475

Best Available Gas Torque¹ – 475 lb.-ft.

Best Available Gas HP1 – 430

Best Max. Available Conventional Towing Capacity² – 24,200 lbs.

Best Max. Available
Payload Capacity³ – 7,850 lbs.

Best Max. Available Gross Combination Weight Rating (GCWR)⁴ – 45,300 lbs.

CLASS EXCLUSIVES

Available Pro Trailer Backup Assist™ with Trailer Reverse Guidance

Available BoxLink™ with 4 Premium Locking Cleats

Available Stowable Loading Ramps

Available Multicontour Front Seats with Active Motion®

Available Rear Under-Seat Storage that Folds into the Flat Load Floor

TREMOR™ SUPERIORITY

Best Water-Fording Depth in the Class – 33"

Class-Exclusive Limited-Slip Front Differential

Class-Exclusive Trail Control™

Class-Exclusive Rock Crawl Drive Mode

Class-Exclusive Extended Axle Vent Tubes

Largest Diameter Tires in the Class – 35"

F-250 LARIAT™ CREW CAB 4x4. Carbonized Gray Metallic. Available Black Appearance and TREMOR Off-Road Packages. Available equipment. (Max. Payload 2,883 lbs., Max. Gooseneck Towing 16,800 lbs., Max. Conventional Towing 15,000 lbs., and Max. GCWR 24,900 lbs., when properly equipped with 6.75' box and available 7.3L engine.)

1. Max. gas torque and horsepower with the available 7.3L gas engine. 2. Max. conventional tow rating of 24,200 lbs. available on F-450 Crew Cab with diesel engine (not shown). Max. towing varies based on cargo, vehicle configuration, accessories and number of passengers. 3. Max. payload of 7,850 lbs. available on F-350 DRW Regular Cab Long Box 4x2 with 6.2L gas engine and available F-350 Gas Heavy-Duty Payload Package (not shown). Max. payload varies and is based on accessories and vehicle configuration. See label on door jamb for carrying capacity of a specific vehicle. 4. Max. GCWR of 45,300 lbs. on F-450 Regular Cab (not shown).

Horsepower, torque, payload and towing are independent attributes and may not be achieved simultaneously.



YOUR ULTIMATE TOWING MACHINE.

A Super Duty® pickup isn't just built to a number. It's designed, engineered and tested so you can tow up to 37,000 lbs! — over 18 tons — with confidence. Available electronically controlled hydraulic steering and available Adaptive Steering help make it easier to control and drive, especially when towing heavy loads. Standard Trailer Sway Control helps keep truck and trailer in line. The available Ultimate Trailer Tow Camera System² includes 5 cameras (views shown below) to monitor all the action. Plus, once programmed,³ class-exclusive Pro Trailer Backup Assist™ with Trailer Reverse Guidance² makes parking your trailer as simple as turning a knob.

Front split-view

Rear normal + 360



360-DEGREE CAMERA VIEWS

The front, rear and sideview mirror cameras of this system allow you to toggle through the following views: front and rear normal, front and rear split-view, and front and rear normal + 360.



REAR CHMSL CAMERA VIEW

The zoom feature of this view is particularly helpful when connecting a 5th-wheel or gooseneck trailer.



TRAILER REVERSE GUIDANCE VIEW

Automatically switches between side and rear camera views to show you what's most relevant while backing up any trailer – including 5th-wheel and gooseneck – and provides screen graphics to help guide you.

F-350 PLATINUM® CREW CAB 4x4. Antimatter Blue Metallic. Available FX4™ Off-Road Package. Available equipment and aftermarket accessories. (Max. Gooseneck Towing 21,400 lbs. and Max. Conventional Towing 20,000 lbs. when equipped with the 8' box and available diesel engine.)

1. Max. gooseneck tow rating of 37,000 lbs. available on F-450 Regular Cab 4x2 with diesel engine (not shown). Max. towing varies based on cargo, vehicle configuration, accessories and number of passengers. 2. Driver-assist features are supplemental and do not replace the driver's attention, judgment and need to control the vehicle. It does not replace safe driving. See owner's manual for details and limitations. 3. Please consult your owner's manual or Pro Trailer Backup Assist Ouick Start Guide for information on setting up your trailer.



BEST-IN-CLASS PAYLOAD. HAUL IT. TONS OF IT.

There's no doubt that having the right tools can help improve on-the-job productivity. Starting with F-Series Super Duty® pickup. When you can haul a max. available payload of 7,850 lbs., there's rarely a need to make a second trip. Its fortified cargo box – made from high-strength, military-grade, aluminum alloy² – doesn't rust, resists corrosion, and comes in 6.75' and 8' lengths. Around this hardworking box is a helpful array of available features that help you utilize its space to the fullest: extended-length step bars, integrated tailgate step, LED box lighting, remote tailgate release, BoxLink™ with locking cleats, and stowable loading ramps. Helping you become as proficient and productive as possible. 24/7.





F-350 DRW XL REGULAR CAB 4x2. Oxford White. Available STX® and F-350 Gas Heavy-Duty Payload Packages. Available equipment.

1. Max. payload of 7,850 lbs. available on F-350 DRW Regular Cab Long Box 4x2 with 6.2L engine and available F-350 Gas Heavy-Duty Payload Package. Max. payload varies and is based on accessories and vehicle configuration. See label on door jamb for carrying capacity of a specific vehicle. 2. 6000-series aluminum alloy.

POTENT POWER.

In heavy-duty trucks, torque is the name of the game. And Super Duty® pickup has made a name for itself with stump-pulling torque and horsepower from our available 6.7L Power Stroke® V8 Turbo Diesel and available 7.3L V8 gas engines. They join the standard 6.2L V8 gas on F-250 and F-350 to form a robust engine lineup. All 3 powerplants, along with an available TorqShift® 10-speed automatic transmission and the TorqShift-G 6-speed automatic, are engineered and assembled by Ford. So whichever Built Ford Tough® powertrain you choose, it's designed to work seamlessly with Super Duty chassis components and vehicle calibrations. Letting you focus on building a better world, one project at a time.





6.7L POWER STROKE V8 TURBO DIESEL 1,050 LB.-FT. MAX. TORQUE | 475 MAX. HORSEPOWER

A 36,000-psi fuel-injection system helps it optimize combustion and provide excellent throttle response. Forged-steel pistons provide high firing pressure capability and low friction for hardworking durability. A turbocharger with fully electronic vane actuator helps cold-weather performance, while the grille design ensures plenty of airflow to help keep things cool.

7.3L 2-VALVE V8 GAS

475 LB.-FT. MAX. TORQUE | 430 MAX. HORSEPOWER

Built from the ground up as a dedicated truck engine, this beast is the largest displacement V8 engine in the class. To help maintain optimum engine performance, its stout design features: cast-iron engine block construction; a forged-steel crankshaft; carbon-nitrided needle bearings in the valvetrain; robust pistons and ring packs with anti-wear coatings; piston cooling jets; and a variable-displacement oil pump located in the pan. Tough lives here.

6.2L 2-VALVE V8 GAS

430 LB.-FT. MAX. TORQUE | 385 MAX. HORSEPOWER

By supplying working power throughout the rpm range, the 6.2L V8 delivers an impressive combination of driveability, hauling and towing performance. Dual-equal variable cam timing phases the intake- and exhaust-valve opening and closing events simultaneously to help optimize low-end torque and peak horsepower.





DESIGNED TO HELP YOU STAY CONNECTED.

Being connected today means you don't have to miss out on that project bid because you're out of touch. Before you even head to the job site, you can check in with dispatch from the cabin of your Super Duty® truck using standard FordPass™ Connect¹ with 4G LTE Wi-Fi hotspot capability² and your laptop or smartphone. An available wireless charging pad³ keeps that phone charged and ready to go at your destination.

As you drive, keep your eyes on the road – and your hands firmly on the wheel – with one of 3 available voice-activated SYNC® Technology systems.⁴ Two of the versions also have an LCD capacitive touchscreen. With its sleek, user-friendly interface, SYNC is much more than the ability to make calls and play your favorite music – it's about making connectivity fast, smart and simple, whichever version you choose.



or visit Ford.com/SYNC

Data rates may apply.

SYNC

- 4.2" LCD screen
- · SYNC AppLink®
- ·1 smart-charging USB port
- · Standard on XL

SYNC 3

- · 8" LCD touchscreen
- SYNC AppLink
- Apple CarPlay® compatibility⁵
- · Android Auto™ compatibility⁵
- · 2 smart-charging USB ports
- · Standard on XLT, optional on XL

SYNC 4: NEW FOR 2022

- 12" LCD touchscreen with Information On Demand panel
- · SYNC AppLink with App Catalog
- · Wireless phone connection
- Wireless Apple CarPlay compatibility⁵
- Wireless Android Auto compatibility⁵
- Cloud connected
- · Conversational enhanced voice recognition
- · Digital owner's manual
- · Connected navigation options1,6
- Standard on LARIAT, KING RANCH,®
 PLATINUM® and LIMITED





Inside the hardworking 2022 Super Duty® pickup, loads of storage areas swallow tools and supplies, while easy-to-navigate controls, plenty of cupholders, and large dials and switches help you stay highly productive — even with work gloves on. An available sliding center console panel even lets you adjust how that space is split between cupholders and storage. These productivity enhancers join a long list of amenities that help make any haul in Super Duty as comfortable and productive as possible.

A. POWER-ADJUSTABLE PEDALS

This available feature helps make the long drive as comfortable as possible. Available with or without memory.

B. 8" COLOR LCD PRODUCTIVITY SCREEN

On LARIAT™ and above models, this feature allows you to configure the instrument cluster and even customize your own home screen.

C. EASY-TO-ENGAGE 4WD

Engaging available 4WD is as simple as setting the manual-locking front hubs to AUTO and turning this dial.

D. LARGE 12" LCD TOUCHSCREEN

This available touchscreen serves up large camera views for trailer hookup and maneuvering, plus an Information On Demand panel.

E. WIRELESS CHARGING¹

To keep your phone battery topped off, open the media bin door and set it on the available induction pad. No cord. No hassle.

F. 110V/400W AC POWER OUTLETS

Power small tools, battery chargers or laptops with these available covered outlets.

G. B&O™ SOUND SYSTEM

With 10 high-performance speakers and 1,000 watts of precision digital audio, this available feature can help you unwind.

1. Qi wireless charging may not be compatible with all mobile phones.

THERE'S NOTHING LIKE RIDING IN FIRST CLASS.

With new Admiral Blue and Light Slate leather seats and a large 12" touchscreen centering the instrument panel, Super Duty® LIMITED looks better than ever. The functional and roomy cabin of every Super Duty pickup helps you get your jobs done, whether you're transporting a crew of workers or loading it up with cargo. SuperCab™ models feature rear-hinged rear doors that open wide, making loading and unloading a snap. SuperCab and Crew Cab models feature a flat rear load floor that makes it easy to load large items. And Crew Cab models offer convenient, available under-seat storage (shown at right) that can be raised, divided and locked when the rear seat cushion is lowered. When not needed, it folds away to maintain a flat load floor. One more reason to enjoy the time you spend at this office.

A. REAR UNDER-SEAT STORAGE

Hold items in place with this available feature. To hide what you've stored, fold the seat down and lock it for security.

B. HEATED 10-WAY POWER DRIVER'S SEAT

Includes ventilation, power recline, power lumbar and memory. An available option with real perks.

C. 6 UPFITTER SWITCHES

Available 40- and 25-amp switches let you easily power aftermarket accessories.

D. TWIN-PANEL MOONROOF

This available feature offers expansive coverage, bathing the cabin in natural light.

E. UP TO 43.6" REAR SEAT LEG ROOM

Stretch out your legs and enjoy the ride in Crew Cab models.





CONFIDENCE MILE AFTER MILE.

From the work site to the highway, we can all use more confidence on the road. That's why the F-Series Super Duty® pickup offers an extensive, well-rounded collection of standard and available driver-assist technologies. These advanced features are about supplementing your driving skills.² Helping you feel confidently in command at the wheel.

FORD CO-PILOT360™ TECHNOLOGY²

STANDARD FEATURES

- Autolamp (Automatic On/Off Headlamps)
- · Hill Start Assist
- · Rear View Camera with Dynamic Hitch Assist
- Trailer Sway Control

SCAN TO LEARN MORE or visit Ford.com/Technology Data rates may apply.



AVAILABLE FEATURES

- Adaptive Cruise Control
- Adaptive Steering
- · Audible Lane Departure Warning
- · Auto High-Beam Headlamps
- BLIS® (Blind Spot Information System) with Trailer Coverage and Cross-Traffic Alert

- · Lane-Keeping Alert with Driver Alert System
- Pre-Collision Assist with Automatic Emergency Braking
- Rain-Sensing Windshield Wipers
- Rear Parking Sensors
- · Ultimate Trailer Tow Camera System

F-350 PLATINUM® CREW CAB 4x4. Star White Metallic Tri-coat.³ Available TREMOR™ Off-Road Package. Available and aftermarket equipment.

1. Remember that even advanced technology cannot overcome the laws of physics. It's always possible to lose control of a vehicle due to inappropriate driver input for the conditions. 2. Driver-assist features are supplemental and do not replace the driver's attention, judgment and need to control the vehicle. It does not replace safe driving. See owner's manual for details and limitations. 3. Additional charge.

GET A LIFT IN TREMOR.

With its impressive 10.8" of ground clearance, the available TREMOR™ Off-Road Package can turn your Super Duty® pickup into a highly capable off-road machine. Without compromising its heavy-duty capability (max. available towing of 21,800 lbs.¹ and max. available payload of 4,150 lbs.²), a TREMOR equipped Super Duty adds rock crawling, steep hill climbs, and mud bogging to its already formidable list of skills. Give your LARIAT™ through PLATINUM® model a lift with the available TREMOR Off-Road Package.

TREMOR HIGHLIGHTS

Gnarly 35" Diameter Off-Road Tires
Trail Control™
Limited-Slip Front Differential
Electronic-Locking Rear Differential
Exclusive Rock Crawl Drive Mode
Available Ford Performance Parts Winch by WARN®









This available Ford Performance Parts winch by WARN extends TREMOR capability even further. Includes high-tensile-strength cable. The only wireless remote in its class. Available on both diesel and gas TREMOR models, the winch is also available on other Super Duty models.

BEST WATER-FORDING DEPTH IN THE CLASS.

TREMOR has 33" of water-fording capability, aided by unique front springs that increase ride height, and extended axle yent tubes.

1. Max. gooseneck tow rating of 21,800 lbs. available on F-350 SRW Crew Cab 4x4 with 6.75' box, 6.7L diesel engine and available TREMOR Off-Road Package (not shown). Max. towing varies based on cargo, vehicle configuration, accessories and number of passengers. 2. Max. payload rating of 4,150 lbs. available on F-350 SRW Crew Cab 4x4 with 6.75' box, 7.3L gas engine and available TREMOR Off-Road Package (not shown). Max. payload varies and is based on accessories and vehicle configuration. See label on door jamb for carrying capacity of a specific vehicle. 3. Always determine the water depth before attempting a crossing and proceed slowly. Refer to your owner's manual for detailed information regarding driving through water.

Payload and towing are independent attributes and may not be achieved simultaneously.

Always consult the owner's manual before off-road driving, know your terrain and trail difficulty, and use appropriate safety gear.

F-250 LARIAT CREW CAB 4x4. Antimatter Blue Metallic. Available Black Appearance and TREMOR Off-Road Packages. Available equipment. (Max. Gooseneck Towing 16,400 lbs. and Max. Payload 2,823 lbs. when equipped with the 6.75' box, the available 7.3L gas engine, and the available TREMOR Off-Road Package.)

ROCK SOLID WHERE IT MATTERS MOST.

Built to handle your toughest jobs, Super Duty® pickups endure millions of miles of virtual and real-world testing. Before punishing vehicles at our proving grounds, we conduct virtual testing of components in the lab. We drive prototype vehicles at temperatures from -20°F to 120°F. We also put models in the hands of people like you, working in some of the harshest environments imaginable. Engine thermal shock tests swing ambient temperature 250°F in under 2 minutes, while powertrain tests replicate going up a 6% grade for over 500 miles without stopping. The Super Duty lineup also endures 4-post frame-twists, gravel, water, and salt brine and mud baths. We do it all so you can drive a Ford F-Series® – the toughest trucks we know how to build.

HIGH STRENGTH - DOESN'T RUST

The Super Duty body and cargo box are made from high-strength, military-grade, aluminum alloy¹ that's hardened through heat treating for even greater strength. Plus, the body and cargo box don't rust and resist corrosion. That's leadership that counts. For years down the road.

ENGINEERED FOR EXTREMES

To handle the monstrous torque output of Super Duty pickup, driveshafts, transfer cases and U-joints are engineered for extreme duty. In conditions where additional traction is needed, an electromagnetic clutch in the 4WD transfer case provides smooth and immediate shift-on-the-fly capability.

2.5" AND 3" TRAILER HITCH RECEIVERS

Using so much high-strength steel that weight-equalizing bars aren't needed – these receivers are integrated right into the frame – saving time and effort with trailer hookups. On many configurations, hitches are weight-carrying up to the max. tow ratings.

STRONG AND CAPABLE REAR AXLES

Ratios range from 3.31 to 4.30. Available choices include non-limited-slip, limited-slip and electronic-locking. Gear and bearing designs are engineered and optimized by weight for the extreme capability of Super Duty.



XL/STX[®]



STANDARD with optional equipment.



AVAILABLE XL VALUE PACKAGE with optional equipment.



AVAILABLE STX PACKAGE with optional equipment.



F-350 REGULAR CAB 4x4. Oxford White. Available equipment.

1. FordPass Connect, the FordPass App, and complimentary Connected Service are required for remote features (see FordPass Terms for details). Connected service and features depend on compatible AT&T network availability. Evolving technology/cellular networks/vehicle capability may limit functionality and prevent operation of connected features. Connected service excludes Wi-Fi hotspot. At purchase, the FordPass Connect modem is connected and sending vehicle data (e.g., diagnostics) to Ford. To disable, or for more information, see in-vehicle connectivity settings. Learn more at FordConnected.com. 2. Wi-Fi hotspot includes complimentary wireless data trial that begins upon AT&T activation and expires at the end of 3 months or when 3GB of data is used, whichever comes first. To activate, go to www.att.com/ford.





XL/STX HIGHLIGHTS

SYNC® with 4.2" LCD screen and 1 smart-charging USB port FordPass™ Connect¹ with 4G LTE Wi-Fi hotspot capability² Autolamp (Automatic On/Off Headlamps) Rear View Camera with Dynamic Hitch Assist Black vinyl flooring

REGULAR CAB | 8' BOX

F-250 SRW, F-350 SRW, F-350 DRW, F-450 DRW

SUPERCAB™ I 6.75' BOX

F-250 SRW, F-350 SRW

SUPERCAB | 8' BOX

F-250 SRW, F-350 SRW, F-350 DRW

CREW CAB | 6.75' BOX

F-250 SRW, F-350 SRW

CREW CAB | 8' BOX

F-250 SRW, F-350 SRW, F-350 DRW, F-450 DRW

FRONT 40/20/40 SPLIT BENCH SEAT

Standard

FRONT BUCKET SEATS WITH MINI CONSOLE

Available





STANDARD with optional equipment.



AVAILABLE BLACK APPEARANCE PACKAGE with optional equipment.



AVAILABLE XLT PREMIUM PACKAGE with optional equipment.







XLT HIGHLIGHTS

SYNC® 3 with 8" LCD touchscreen and 2 smart-charging USB ports Pre-Collision Assist with Automatic Emergency Braking BLIS® (Blind Spot Information System) with Trailer Coverage Trailer brake controller Remote Keyless Entry System 110V/400W AC power outlet

REGULAR CAB | 8' BOX

F-250 SRW, F-350 SRW, F-350 DRW, F-450 DRW

SUPERCAB™ | 6.75' BOX

F-250 SRW, F-350 SRW

SUPERCAB | 8' BOX

F-250 SRW, F-350 SRW, F-350 DRW

CREW CAB | 6.75' BOX

F-250 SRW, F-350 SRW

CREW CAB | 8'BOX

F-250 SRW, F-350 SRW, F-350 DRW, F-450 DRW

FRONT 40/20/40 SPLIT BENCH SEAT

Standard

FRONT BUCKET SEATS WITH CENTER CONSOLE

Available

LARIAT



STANDARD with optional equipment.



AVAILABLE BLACK APPEARANCE PACKAGE with optional equipment.



AVAILABLE LARIAT SPORT PACKAGE with optional equipment.



AVAILABLE TREMOR™ OFF-ROAD PACKAGE with optional equipment.







LARIAT HIGHLIGHTS

SYNC® 4 with Enhanced Voice Recognition and 12" LCD center stack touchscreen Dual-zone electronic automatic temperature control Power-sliding rear window with defroster SecuriCode® keyless entry keypad PowerScope® power-telescoping/-folding trailer tow mirrors

SUPERCAB™ | 6.75' BOX

F-250 SRW, F-350 SRW

SUPERCAB | 8' BOX

F-250 SRW, F-350 SRW, F-350 DRW

CREW CAB | 6.75' BOX

F-250 SRW, F-350 SRW

CREW CAB | 8' BOX

F-250 SRW, F-350 SRW, F-350 DRW, F-450 DRW

FRONT BUCKET SEATS WITH CENTER CONSOLE

Standard

FRONT 40/20/40 SPLIT BENCH SEAT

Available

KING RANCH®








AVAILABLE MONOCHROMATIC PAINT PACKAGE



AVAILABLE TREMOR™ OFF-ROAD PACKAGE







KING RANCH HIGHLIGHTS

Ultimate Trailer Tow Camera System
with Pro Trailer Backup Assist™
Intelligent Access with push-button start
Remote tailgate release
Java interior with genuine Khaya Wood accents

CREW CAB | 6.75' BOX

F-250 SRW, F-350 SRW

CREW CAB | 8' BOX

F-250 SRW, F-350 SRW, F-350 DRW, F-450 DRW

FRONT BUCKET SEATS WITH CENTER CONSOLE

Standard

PLATINUM[®]





STANDARD

AVAILABLE TREMOR™ OFF-ROAD PACKAGE



1. Navigation services require SYNC* 4 and FordPass Connect, complimentary connect service and the FordPass app (see FordPass Terms for details). Eligible vehicles receive a complimentary 3-year trial of navigation services that begins on the new vehicle warranty start date. Customers must unlock the navigation service trial by activating the eligible vehicle with a FordPass member account. If not subscribed by the end of the complimentary period, the connected navigation service will terminate, and the system will revert to embedded offline navigation. Connected service and features depend on compatible AT&T network availability. Evolving technology/cellular networks/vehicle capability may limit functionality and prevent operation of connected features. FordPass App, compatible with select smartphone platforms, is available via a download. Message and data rates may apply.





PLATINUM HIGHLIGHTS

Connected Built-in Navigation¹

Ultimate Trailer Tow Camera System

with Pro Trailer Backup Assist™

Intelligent Access with push-button start

Adaptive Cruise Control

Platinum brushed-aluminum and genuine Onyx

Argento Open Pore wood interior accents

CREW CAB | 6.75' BOX

F-250 SRW, F-350 SRW

CREW CAB | 8' BOX

F-250 SRW, F-350 SRW, F-350 DRW, F-450 DRW

FRONT BUCKET SEATS
WITH CENTER CONSOLE

Standard



LIMITED HIGHLIGHTS

6.7L Power Stroke® V8 Turbo Diesel engine
Adaptive Steering
Ultimate Trailer Tow Camera System
with Pro Trailer Backup Assist™
Adaptive Cruise Control
Smoked brushed-aluminum and genuine Alpi
Recon and Blue Oak wood interior accents

CREW CAB | 6.75' BOX

F-250 SRW, F-350 SRW

CREW CAB | 8' BOX

F-250 SRW, F-350 SRW, F-350 DRW, F-450 DRW

FRONT BUCKET SEATS
WITH CENTER CONSOLE

Standard

OF SUPER DUTY CAPABILITY.

There's capability. And then there's Super Duty® pickup capability. Within each heavy-duty truck subsegment – 250/2500 Pickups, 350/3500 Pickups, 450 Pickups – an F-Series Super Duty puts up impressive numbers in these critical measures of all-around capability: max. gooseneck towing, max. conventional towing, and max. payload. Our owners expect it. The 2022 Super Duty delivers.

	F-250	F-350	F-450
SUBSEGMENT	250/2500 Pickups²	350/3500 Pickups³	450 Pickups ⁴
Max. Gooseneck Towing ¹	22,800 lbs. – Leader	35,750 lbs.	37,000 lbs.
Max. Conventional Towing ¹	20,000 lbs.	21,200 lbs.	24,200 lbs. – Best-in-Class
Max. Payload ¹	4,260 lbs.	7,850 lbs. – Best-in-Class ⁵	6,210 lbs. – Leader
Engines	6.2L Gas V8, 7.3L Gas V8, 6.7L Power Stroke® V8 Turbo Diesel	6.2L Gas V8, 7.3L Gas V8, 6.7L Power Stroke V8 Turbo Diesel	6.7L Power Stroke V8 Turbo Diesel
Drivetrains	Single Rear Wheel (SRW) 4x2 or 4x4	SRW or Dual Rear Wheel (DRW) 4x2 or 4x4	DRW 4x2 or 4x4
Cab Types	Regular Cab, SuperCab,™ Crew Cab	Regular Cab, SuperCab, Crew Cab	Regular Cab Crew Cab
Box Lengths	6.75' or 8'	6.75' or 8'	8'
Trim Levels	All	All	All



F-250 XL CREW CAB 4x4. Agate Black Metallic. (Max. Payload 3,278 lbs., Max. Conventional Towing 15,000 lbs., and Max. Gooseneck Towing 19,100 lbs., with available 6.7L diesel engine and available F-250 High-Capacity Trailer Tow Package); F-350 LARIAT™ CREW CAB 4x4. Carbonized Gray Metallic. (Max. Payload 3,728 lbs., Max. Conventional Towing 20,000 lbs., and Max. Gooseneck Towing 21,800 lbs., with available 6.7L diesel engine); F-450 XLT CREW CAB 4x4. Oxford White. (Max. Payload 5,153 lbs., Max. Conventional Towing 24,200 lbs., and Max. Gooseneck Towing 32,100 lbs.). All shown with available equipment.

NOTE: Max. towing varies based on cargo, vehicle configuration, accessories and number of passengers. Max. payload varies and is based on accessories and vehicle configuration. See label on door jamb for carrying capacity of a specific vehicle.

Payload and towing are independent attributes and may not be achieved simultaneously.

STANDARD FEATURES

MECHANICAL & FUNCTIONAL

2.5" trailer hitch receiver (F-250; F-350 SRW Regular Cab/ SuperCab, except 164" WB with diesel engine; F-350 DRW with 6.2L engine)

3.0" trailer hitch receiver with 2.5"-3.0" sleeve reducer (F-350 SRW SuperCab 164" WB with diesel engine; F-350 SRW Crew Cab; F-350 DRW with 7.2L gas or 6.7L diesel engine; F-450)

4-wheel disc brakes with Anti-Lock Brake System (ABS)

5th-Wheel/Gooseneck Trailer Tow Prep Package (F-450): 1 under-bed frame crossmember, 5 pickup bed 5th-wheel/gooseneck attachment points and close-out plugs, and an integrated 7-pin connector on the driver's side pickup bed wall (see dealer for 5th-wheel/gooseneck hitch compatibility)

7-wire trailer tow wiring harness with relays and 7-/4-pin connector

Axle - Narrow-track front (F-250/F-350)

Axle - Wide-track front (F-450)

Front stabilizer bar

Heavy-duty gas shock absorbers

Intelligent Oil-Life Monitor® (diesel engine)

Jack (2-ton mechanical with SRW: 4-ton hydraulic with DRW)

Leaf-spring rear suspension

Oil-life minder (gas engine)

Spare wheel, tire, lock and frame-mounted carrier (optional with pickup box delete)

Stationary Elevated Idle Control (SEIC)6

 ${\it Trailer brake controller with Smart Trailer Tow Connector (DRW)}$

Twin-coil monobeam front suspension (4x4 and F-450 4x2) Twin-l-Beam coil spring front suspension (F-250/F-350 4x2)

FORD CO-PILOT360™ TECHNOLOGY

Autolamp (Automatic On/Off Headlamps)

Hill Start Assist

Rear View Camera with Dynamic Hitch Assist

Trailer Sway Control

CONNECTIVITY & ENTERTAINMENT

12V powerpoint in instrument panel

FordPass™ Connect⁷ with 4G LTE Wi-Fi hotspot capability⁸

EXTERIOR

Center high-mounted stop lamp (CHMSL) with cargo lamp

Configurable daytime running lamps

Front splash guards (F-450)

Front tow hooks

LED roof marker/clearance lamps (DRW)

Pickup box with rail and tailgate moldings, and 4 tie-down hooks

Removable tailgate with key lock

Variable-intermittent windshield wipers with washers

SAFETY & SECURITY

AdvanceTrac™ with RSC® (Roll Stability Control™)

Driver and right-front-passenger front airbags, front-seat side airbags, and Safety Canopy System with side-curtain airbags and rollover sensor

Front-passenger airbag deactivation switch

Individual Tire Pressure Monitoring System (F-250/F-350; excludes spare)

MyKey® technology to help encourage responsible driving

SecuriLock® Passive Anti-Theft System

SOS Post-Crash Alert System™

1. Available rating. When properly configured with available equipment. See Towing and Payload charts in the Specifications section for maximum ratings by configuration. 2. 250/2500 pickup subsegment includes Ford F-250 Super Duty, GMC Sierra 2500, Chevrolet Silverado 2500, Ram 2500 and Nissan Titan XD. 3. 350/3500 pickup subsegment includes Ford F-350 Super Duty, GMC Sierra 3500, Chevrolet Silverado 3500, and Ram 3500. 4. 450 pickup subsegment includes Ford F-450 Super Duty. 5. Class is Full-Size Pickups over 8,500 lbs. GVWR. 6. Final-stage manufacturer must supply control switches. 7. FordPass Connect, the FordPass App, and complimentary Connected Service are required for remote features (see FordPass Terms for details). Connected service and features depend on compatible AT&T network availability. Evolving technology/cellular networks/vehicle capability may limit functionality and prevent operation of connected features. Connected service excludes Wi-Fi hotspot. 8. Wi-Fi hotspot includes complimentary wireless data trial that begins upon AT&T activation and expires at the end of 3 months or when 3GB of data is used, whichever comes first. To activate, go to www.att.com/ford. 9. Always wear your safety belt and follow airbag warning label instructions. 10. Restrictions may apply. See your dealer for details. 11. Requires available 5th-Wheel/Gooseneck Trailer Tow Prep Package.

ХL	XLT	LARIAT™	KING RANCH®	PLATINUM [®]	LIMITED	S: STANDARD O: OPTIONAL P: PACKAGED
S	S	s	S	S		ENGINES & TRANSMISSIONS 6.2L 2-valve gas V8 FFV engine with TorqShift-G 6-speed SelectShift® automatic transmission with Selectable Drive Modes (F-250)
S	S	S	S	S		6.2L 2-valve gas V8 FFV engine with TorqShift® 10-speed SelectShift automatic transmission with Selectable Drive Modes (F-350)
0	0	0	0	0		7.3L 2-valve gas V8 FFV engine with TorqShift 10-speed SelectShift automatic transmission with Selectable Drive Modes (F-250/F-350)
0	0	0	0	0	S	6.7L Power Stroke V8 Turbo Diesel engine with TorqShift 10-speed SelectShift automatic transmission with Selectable Drive Modes (F-250/F-350)
S	S	S	S	S	S	6.7L Power Stroke V8 Turbo Diesel engine with TorqShift 10-speed SelectShift automatic transmission with Selectable Drive Modes (F-450)
S	S	s				MECHANICAL & FUNCTIONAL 4x2 rear-wheel drive
0	0	0	S	S	S	4x4 electronic shift-on-the-fly (ESOF) transfer case with manual-locking front hubs
S						650-CCA, 72-amp-hr single battery (gas)
	S	S	S	S		750-CCA, 78-amp-hr single battery (gas)
6 /0	S/0	S/0	S/0	S/0	S	750-CCA, 78-amp-hr dual batteries (standard diesel; optional gas)
§/0	S	S	S	S	S	Trailer brake controller with Smart Trailer Tow Connector (standard on DRW, optional on XL SRW)
0	0					Engine idle shutdown (5-, 10-, 15- or 20-minute)
0	0					Operator-commanded exhaust filter regeneration (diesel engine
0	0	0	0	0	0	Engine block heater
0	0	0	0	0	0	Power takeoff (PTO) provision with live-drive mobile and stationary modes ¹⁰ (requires 10-speed transmission; PTO port located on driver's side; split-shaft capability included with diesel engine only)
S	S					Steering – Hydraulic power-assisted
P	P	S	S	S	S	Steering – Electronically controlled hydraulic¹º (included with Pro Trailer Backup Assist™)
0	0	0	0	0	0	Trailer tow – 5th-wheel hitch ^{10,11} (19,000-lb. rating on SRW, 32,500-lb. rating on DRW)
0	0	0	0	0	0	Trailer tow – Gooseneck dual hitch kit $^{10.11}$ includes one $2^{5/16}$ " gooseneck ball, one 3" gooseneck ball, and 2 safety chain tie-down bars (F-450)
0	0	0	0	0	0	Trailer tow – Gooseneck hitch kit ^{10,11} (F-250/F-350)
0	0	0	0	0	0	Upfitter interface module (Fleet only)
0	0	0	0	0	0	12,000-lb. Ford Performance Parts winch by WARN® with wireless and wired remote controls, and 70-ft. high-tensile strength, abrasion-resistant synthetic line (F-250/F-350 4x4
		-		-	_	12.5

0 0 0 Wheel locks (20" wheels only)

XLT XLT LARIAT™ KING RANCH® PLATINUM®		XL XLT LARIAT KING RANCH	LIMITED	XLT XLT LARIAT KING RANCH PLATINUM		XL XLT LARIAT KING RANCH	LIMITED	XL	LARIAT KING RANCH PLATINUM	IMITED	XL XLT LARIAT	RING RANGED S: STANDARD O: OPTIONAL P: PACKAGED
	FORD CO-PILOT360™ TECHNOLOGY Auto High-Beam Headlamps	s	Kingsville KING RANCH leather front and rear seats with vinyl piping	S	Genuine Onyx Argento Open Pore wood and Platinum brushed-aluminum accents, and aluminum front	0 8 8	Halogen fog lamps Chrome grille, bumpers and tailgate handle:			Black molded hood deflector Exterior backup alarm ³	S S	AM/FM stereo with MP3 capability SiriusXM®¹ with 3-month All Access trial subscription⁴
	BLIS® (Blind Spot Information System) with Trailer Coverage and Cross-Traffic Alert¹		S Luxury leather front and rear seating surfaces with vinyl tuxedo stripes	0 0 0 0 0 5	door-sill scuff plate inserts with PLATINUM lettering Upfitter switches, 6 located in overhead console ¹	3	body-color mirror caps and door handles	0 0	0 0 0	Front license plate bracket (standard where required)		S S SiriusXM with 360L and 3-month All Access
0 0 0 0 0	Pre-Collision Assist with Automatic Emergency	0.0	S Heated rear outboard seats¹ (Crew Cab)		Miko® sueded cloth headliner: Admiral Blue Venetian		S Memory feature for sideview mirrors Remote tailgate release			O Skid plates (4x4)		trial subscription ⁴
0 3 3 3 3 3	Braking (AEB)		S Multicontour front bucket seats with Active Motion®		leather, genuine Alpi Recon wood, genuine Blue			0 0	0 0 0	O Splash guards – Molded, front and rear ¹	0	Voice-Activated Touchscreen Navigation System with HD Radio™ Technology, and integrated SiriusXM
0 5 5 5 5	Rear Parking Sensors		S Venetian leather front and rear seats		Oak wood, and Smoked brushed-aluminum accents; LIMITED appliqué with unique VIN plate on center	0 8	Two-tone paint with Stone Gray lower accent color (includes Stone Gray wheel-lip moldings on SRW)	0 0	0 0 0	(F-250/F-350)		Traffic and Travel Link® with 5-year subscription4
	Rain-Sensing Windshield Wipers ¹	0	Front bucket seats with mini-console and driver's		console lid: and aluminum front door-sill scuff plate	0 0 0 5 5	S LED box lighting with LED CHMSL ¹			O Splash guards – Molded, rear (F-450)	S	S S B&O™ Sound System with MP3 capability.
	Ultimate Trailer Tow Camera System with Pro Trailer		side manual lumbar		inserts with illuminated LIMITED lettering		S Remote Start System ¹	-	-	Stowable loading ramps¹		and 10 speakers including a subwoofer
0 0 0 3 3 3	Backup Assist [™] :¹ includes Trailer Reverse Guidance,			0 0 0 0 0 0	Rapid-heat supplemental cab heater (diesel engine)	0 0 0 3 3	Chrome grille with Caribou inserts; Stone Gray			O Tonneau cover - Hard-folding ¹	S	S Connected Navigation ^{5,6} with 90-day trial
	360-Degree Camera with Split-View Display, rear		INTERIOR	0 0	Fixed rear window with defroster		bumpers; body-color mirror caps and door			O Tonneau cover - Retractable ¹		S S Connected Built-in Navigation ^{5,6} with 3-year trial
	CHMSL camera with LED CHMSL, and Lane-Keeping	SSS	Manual-tilt/-telescoping steering column	0 0 0 0 0	Flooring - Floor liners ^{1,2} (SuperCab/Crew Cab;		handles; chrome tailgate handle			O Tonneau cover – Soft-folding¹		,
	Alert with Driver Alert System	SS	Fixed rear window		deletes standard carpeted floor mats on XLT/LARIAT)	0 0 0 8 8	S Tailgate step with grab bar and tailgate lift assist			O Toolbox – Aluminum crossbed by WEATHER GUARD®3		FUNCTIONAL PACKAGES
	Adaptive Cruise Control ¹	SS	Single-zone manual climate control	0 0 0 0 0	Vehicle safe ^{1,3}	008	S Cab steps – Power-deployable running boards ¹	0 0	0 0 0	Toolbox - Premium aluminum crossbed by WEATHER GUARD ³		0 0 9,900-lb. GVWR Package ¹ (F-250)
0 0 0 8	Adaptive Steering	S 0 0	Flooring – Black vinyl/carpet delete	0 0 0	Flooring - Vinyl with front and rear carpeted floor	005	S Quad-beam LED headlamps, and LED fog lamps	0 0	0 0 0	Wheel-well liners, front¹		0 0 10,000-lb. GVWR Package ¹ (F-350 SRW)
0 0	Audible Lane Departure Warning ¹	S	2.3" LCD productivity screen in instrument cluster		mats and floor liners ²		and taillamps¹			S Wheel-well liners, rear¹ (SRW)		0 0 11,400-lb. GVWR Package ¹ (F-350 SRW)
	(F-250/F-350; requires pickup box delete)	0 S S S S	S S 110V/400W AC power outlet in instrument panel ¹		EXTERIOR	S	S Splash guards, molded, front (F-350 DRW)		0 0	, ,	0 0 0	0 0 13,000-lb. GVWR Package ¹ (F-350 DRW)
	SEATING	0 8 8 8 8	S S Flooring – Carpet with carpeted floor mats ¹	S/0 S/0 S/0 S/0 S/0 S/	LED roof marker/clearance lamps	S	S Wheel-well liners, rear ¹ (DRW)	0	0 0	Cab steps – Extended-length 6" chrome angular step bars (SuperCab/Crew Cab)	S/0 S/0 S/0	S/o S/o S/o 5th-Wheel/Gooseneck Trailer Tow Prep Package ¹
S S S S S S	60/40 split flip-up rear seat (SuperCab™/Crew Cab)	0 8 8 8 8	S Rear privacy glass	, , , , , , , , , , , , , , , , , , , ,	(standard DRW, optional SRW)	S	Satin-aluminum grille; body-color bumpers;	0	0 0 0	Camera – Customer-placed trailer camera¹		(optional F-250/F-350; standard F-450): 1 under-bed
S	40/20/40 split front bench seat with driver's side		S S Accessory delay for power features	S	Black grille, bumpers, mirror caps, and door		chrome mirror caps, door and tailgate handles	-		Individual Trailer Tire Pressure Monitoring System		frame crossmember, 5 pickup bed 5th-wheel/ gooseneck attachment points and closeout plugs,
	manual lumbar, and folding armrest with cupholders	PSSSS	S S Cruise control		and tailgate handles		and exhaust tip	U	0 0 0	0 /		and an integrated 7-pin connector on the driver's
	and storage	PSSSS	S S Power door and tailgate locks	S	Manually telescoping trailer tow mirrors with 2-way		S Satin-aluminum grille, door and tailgate handles, and exhaust tip; body-color bumpers and mirror caps			CONNECTIVITY & ENTERTAINMENT		side pickup bed wall (see dealer for 5th-wheel/
S	Heavy-duty vinyl front and rear (SuperCab/Crew		S S Power windows with front one-touch-up/-down feature		fold and manual glass	0 0 0 0	Twin-panel moonroof with sunshade¹ (Crew Cab)	5		SYNC® Voice Recognition Communications System with 4.2" LCD screen in center stack, 911 Assist.®		gooseneck hitch compatibility)
	Cab) seating	PS	4.2" LCD productivity screen in instrument cluster	SSSS	Quad-beam jewel-effect halogen headlamps	0 0 0	Camera – Rear View Camera and prep kit (requires			AppLink,® and 1 smart-charging USB port	0 0 0	0 0 F-250 High-Capacity Trailer Tow Package
0 8	Cloth front and rear (SuperCab/Crew Cab) seating	0 S	Power-adjustable pedals	PS	Manually telescoping trailer tow mirrors with 2-way fold, power/heated glass, heated manual		pickup box delete)	0 S		SYNC 31 with 8" LCD touchscreen in center stack,		with Ultimate Trailer Tow Camera System and Pro Trailer Backup Assist ¹ (F-250 with diesel
S O	40/20/40 split front bench seat with driver's side manual lumbar, and center under-seat lockable		S S Power-sliding rear window with defroster ¹		spotter mirrors, and integrated clearance lamps	0 0	Center high-mounted stop lamp (CHMSL; requires			911 Assist, AppLink, Apple CarPlay® compatibility,		engine): 3.0" trailer hitch receiver, upgraded
	storage with 12V powerpoint, and folding armrest		(SuperCab/Crew Cab)		and turn signal indicators ¹		pickup box delete)			Android Auto™ compatibility, and 2 smart-charging		axle, 30,000-lb. GCWR, GVWR over 10,500 lbs.
	with cupholders and storage	SSS	S 8" LCD productivity screen in instrument cluster	0 0 P	Cab steps – Black platform running boards	0 0 0	Camera - Rear CHMSL camera ¹			USB ports; and 110V/400W AC power outlet in instrument panel (also adds 4.2" LCD productivity		(see Payload chart for ratings by configuration),
PSSSS	Rear under-seat fold-flat storage; lockable		S S Auto-dimming rearview mirror	0 8 8 8 8 8	BoxLink™ with 4 premium lockable cleats	0 0 0	360-Degree Dual Beacon LED warning strobes ^{1,3}			screen in instrument cluster on XL)		and Ultimate Trailer Tow Camera System with Pro
	and partitionable (Crew Cab)		S S Dual-zone electronic automatic temperature control	PSSSSS	Advanced Security Pack with inclination/intrusion		(amber or amber/white)		SSS	S SYNC 4 with Enhanced Voice Recognition with 12"		Trailer Backup Assist (see contents at far left)
PSSSS	Rear under-seat storage (SuperCab)		S S Leather-wrapped steering wheel		sensors	0 0 0 0 0	0 Bed mat ¹ (F-250/F-350)			LCD touchscreen, conversational voice command	0 0 0	0 0 FX4™ Off-Road Package¹ (4x4): Hill Descent Control,™ off-road-tuned shocks, skid plates for
S	Leather-trimmed front seating surfaces, with		S S Ice Blue ambient lighting	P S S S S	Remote Keyless Entry System	0 0 0 0 0	0 Bed step (F-250/F-350)			recognition, cloud connectivity, wireless phone connection, 911 Assist, AppLink with App Catalog,		transfer case and fuel tank, and FX4 Off-Road
	premium vinyl (SuperCab) or leather-trimmed		S S Intelligent Access with push-button start	S	Chrome grille and bumpers; black mirror caps	0 0 0 0 0	0 Bedliner – Drop-in ¹ (F-250/F-350)			wireless Apple CarPlay compatibility, wireless Android		box decals
	(Crew Cab) rear seating surfaces				and door and tailgate handles	0 0 0 0 0	Bedliner – Tough Bed® spray-in with tailgate guard			Auto compatibility, and digital owner's manual		
S S S S	Fold-down rear-seat center armrest with dual		S Power-adjustable pedals with memory		SecuriCode® keyless entry keypad							
	integrated cupholders (Crew Cab)		S S Power-tilt/-telescoping steering column with memory	0 8 8 8	PowerScope® power-telescoping/-folding trailer tow mirrors with power/heated glass, heated	1. Restrictions m	ay apply. See your dealer for details. 2. Do not place addition	nal floor	nats or an	other covering on top of the original floor mats. 3. Ford Lifer the trial period. Service will automatically stop at the	censed Acce	essory. 4. Trial length and service availability may vary by model, al unless a subscription is purchased. See the SiriusXM Customer
USSSS	Front bucket seats and flow-through center console with storage, and rear-facing 12V powerpoint and		S S Wireless charging pad		manual spotter mirrors, autofold, high-intensity							res are subject to change. SiriusXM with 360L: Certain features
	110V/400W AC power outlet (SuperCab/Crew Cab)		S Heated steering wheel ¹		LED security approach lamps, and LED sideview	and/or content m	nay not be available unless an active data connection is ena	bled in th	e vehicle. (content varies by SiriusXM subscription package. 5. FordF	ass Connect	t, the FordPass App, and complimentary Connected Service are
999	Power front seats (10-way driver; 8-way passenger)	0 8 8	S Universal garage door opener		mirror spotlights							ar networks/vehicle capability may limit functionality and prevent e and the FordPass App (see FordPass Terms for details). Eligible
	Easy-entry/-exit driver's seat feature with memory	S	Kingsville KING RANCH leather and genuine Khaya	0 0 5/0	Cab steps – 6" chrome angular step bars ¹							rranty start date. Customers must unlock the navigation service
	Least and ventilated front costs		wood accents, and brushed-aluminum front door-		(SuperCab/Crew Cab; standard LARIAT DRW;							pending on vehicle, the built-in connected navigation service will

optional LARIAT SRW)

sill scuff plate inserts with KING RANCH lettering

P S S Heated and ventilated front seats

ay vary by model, iriusXM Customer : Certain features ected Service are nality and prevent or details). Eligible avigation service trial by activating the eligible vehicle with a FordPass member account. If not subscribed by the end of the complimentary period, the navigation service will terminate, or depending on vehicle, the built-in connected navigation service will terminate. Built-in navigation system will revert to embedded offline navigation after termination. FordPass App, compatible with select smartphone platforms, is available via download. Message and data rates may apply.

XL	XLT	LARIAT™	KING RANCH®	PLATINUM®	LIMITED	S: STANDARD O: OPTIONAL P: PACKAGED
0	0	0	0	0	0	FUNCTIONAL PACKAGES (continued) Heavy-Service Front Suspension Package:¹ front springs upgrade (unless maximum springs have bee computer-selected as included equipment)
0	0	0	0	0	0	Snow Plow Prep Package ¹ (4x4): computer-selecte springs for snow plow application; also includes upgraded alternator on select configurations
0	0	0	0	0		Camper Package: front springs upgrade (unless maximum springs have been computer-selected as included equipment), rear stabilizer bar (SRW), auxilia rear springs (F-250), and slide-in camper certification
0	0	0	0	0		CNG/Propane Gaseous Engine Prep Package (F-250/F-350 with 6.2L gas engine): hardened engir intake valves and valve seats, and bi-fuel manifold
0	0	0				F-250 High-Capacity Trailer Tow Package ¹ (F-250 with diesel engine): 3.0" trailer hitch receiver, upgrade axle, 30,000-lb. GCWR, and GVWR over 10,500 lbs (see Payload chart for ratings by configuration)
0						F-350 Diesel Heavy-Duty Payload Package ¹ (F-350 DRW Regular Cab 4x2 with 6.7L diesel engine 17" polished forged-aluminum wheels, ² and front bucket seats with mini-console
0						F-350 Gas Heavy-Duty Payload Package¹ (F-350 Regular Cab 4x2 with 6.2L gas engine): TorqShift-G 6-speed SelectShift® automatic transmission, 17" polished forged-aluminum wheels² (DRW), and front bucket seats with mini-console
0	0					Heavy-Service Front Suspension Package For Pickup Box Delete¹ (SRW with pickup box delete): front springs upgrade (unless maximum springs have been computer-selected as included equipment), rear auxiliary springs (F-250), and rear stabilizer ba
0	0					Pickup Box Delete¹ (F-250/F-350 with 8¹ box only) deletes pickup box, tailgate, rear bumper, 7-/4-pin connector, CHMSL with cargo lamp, jack, spare wheetire, lock, carrier, and Rear View Camera (Rear View Camera and prep kit is available)
0	0	0	0			Snow Plow/Camper Package ¹ (4x4): computer- selected front springs for snow plow application, re stabilizer bar (SRW), auxiliary rear springs (F-250), and slide-in camper certification; also includes upgraded alternator on select configurations

AVAILABLE TRIM PACKAGES

Power Equipment Group: accessory delay for power features; trailer tow mirrors with 2-way fold, power/heated glass, heated manual spotter mirrors, and integrated clearance lamps and turn signal indicators: Advanced Security Pack with inclination/intrusion sensors; power door and tailgate locks; power windows with front one-touch-up/-down feature: upgraded door-trim panels: and Remote Keyless Entry System

STX® Package:1 chrome grille and bumpers, 18" cast-aluminum wheels with bright center caps and LT275/65Rx18E BSW all-season tires (SRW), 17" polished forged-aluminum wheels² (F-350 DRW). STX fender vent badges, and cruise control; DRW with 6.7L diesel engine also includes a high-airflow grille

XL Value Package: chrome bumpers, bright center caps on wheels (SRW only), and cruise control

Black Appearance Package¹ (Crew Cab SRW 4x4): 6" black angular running boards; 20" high-gloss black-painted premium aluminum wheels with LT275/65Rx20E OWL all-terrain tires: black and smoke chrome Ford Oval logos on grille and tailgate; Agate Black Metallic-painted grille; body-color bumpers; halogen fog lamps; rear wheel-well liners; and Rear Parking Sensors

XLT Premium Package¹ (SuperCab™/Crew Cab): 18" chromelike PVD aluminum wheels (SRW only); chrome front tow hooks, mirror caps, door and tailgate handles, 6" angular step bars, and exhaust tip; halogen fog lamps; SecuriCode® keyless entry keypad; rear under-seat storage; 8-way power driver's seat with heat; 2-way manual passenger seat with heat; and Rear Parking Sensors

XLT Value Package: halogen fog lamps. SecuriCode keyless entry kevpad, rear under-seat storage (SuperCab/Crew Cab), 8-way power driver's seat, and Rear Parking Sensors

LARIAT/KING RANCH/PLATINUM

TREMOR™ Off-Road Package¹ (Crew Cab SRW 4x4 with 6.75' box): 18" low-gloss black-painted aluminum wheels, 35" LT285/75Rx18 off-road tires and spare tire, wheel-lip moldings, unique front air dam, limited-slip front differential, electronic-locking rear differential, unique front springs for increased ride height, front and rear performance shocks, transfer case and fuel tank skid plates, extended axle vent tubes, low-profile off-road running boards, Rock Crawl drive mode, Trail Control,™ TREMOR box decals, and Lane-Keeping Alert with Driver Alert System

LARIAT

Black Appearance Package¹ (Crew Cab SRW 4x4): 6" black angular running boards; 20" high-gloss black-painted premium aluminum wheels with LT275/65Rx20E OWL all-terrain tires: black and smoke chrome Ford Oval logos on grille and tailgate; Agate Black Metallic-painted grille, mirror caps and fender vent surrounds; headlamps with black-painted surrounds (LED headlamps only); body-color bumpers; Tough Bed® spray-in bedliner; and rear wheel-well liners

Chrome Package: 18" chrome-like PVD aluminum wheels (SRW only) and chrome front tow hooks, mirror caps, door handles. 6" angular step bars, and exhaust tip

LARIAT Sport Package (SRW 4x4): body-color grille and bumpers; chrome exhaust tip: black platform running boards; and SPORT 4x4 box decals

LARIAT Ultimate Package1 (Crew Cab): Remote Start System, LED CHMSL, LED box lighting, remote tailgate release, tailgate step, Intelligent Access with push-button start, power-tilt/-telescoping steering column with memory, Ice Blue ambient lighting, heated and ventilated front seats, easy-entry/-exit driver's seat with memory, memory feature for sideview mirrors and power-adjustable pedals, and wireless charging pad (requires front bucket seats)

LARIAT Value Package: Remote Start System, LED CHMSL, LED box lighting, heated and ventilated front seats, easy-entry/-exit driver's seat with memory, and memory feature for sideview mirrors and power-adjustable pedals

KING RANCH

Chrome Package: 20" chrome-like PVD aluminum wheels with KING RANCH center caps (SRW only); chrome front tow hooks. bumpers, mirror caps, door handles, 6" angular step bars, and exhaust tip: and KING RANCH chrome tailgate appliqué

KING RANCH Monochromatic Paint Package (requires **Chrome Package**): monochromatic paint and chrome bumpers: deletes Stone Gray two-tone lower accent color and Stone Gray wheel-lip moldings

KING RANCH Ultimate Package: quad-beam LED headlamps, LED fog lamps, LED taillamps, twin-panel moonroof, powerdeployable running boards, and multicontour front bucket seats with Active Motion® massage functionality

DIMENSIONS

	Regular Cab	SuperCab		Crew Cab		
Exterior (in.)	8' Box 4x2/4x4	6.75' Box 4x2/4x4	8' Box 4x2/4x4	6.75' Box 4x2/4x4	8' Box 4x2/4x4	
Height (w/o options)						
F-250 SRW	78.9/81.3	79.3/81.4	78.9/81.4	79.3/81.5	79.0/81.3	
F-350 SRW	78.7/81.2	79.1/81.3	78.8/81.2	79.1/81.3	78.8/81.1	
F-350 DRW	79.3/81.3		79.0/81.3		79.1/81.5	
F-450 DRW	82.0/82.0				82.1/82.1	
Width						
SRW (excl. mirrors)	80.0	80.0	80.0	80.0	80.0	
DRW (excl. mirrors)	96.0		96.0		96.0	
With mirrors	105.9	105.9	105.9	105.9	105.9	
With mirrors extended	110.0	110.0	110.0	110.0	110.0	
Length	231.8	238.2	254.4	250.0	266.2	
Wheelbase	141.6	148.0	164.2	159.8	176.0	
Ground clearance (min.)						
F-250 SRW	8.7/8.5	8.7/8.5	8.7/8.5	8.7/8.5	8.7/8.5	
F-350 SRW	8.7/8.5	8.7/8.5	8.7/8.5	8.8/8.5	8.7/8.5	
F-350 DRW	8.4/8.3		8.4/8.3		8.4/8.3	
F-450 DRW	8.6/8.6				8.6/8.6	

Cargo Box (in.)	6.75' Box	8' Box
Volume (cu. ft.)	65.4	78.5
Inside height	21.1	21.1
Length at floor	81.9	98.1
Width at wheelhouse	50.5	50.5
Max. width at floor	66.9	66.9

interior (iii.)	Regular oab	Oupcious	OICW OUD
Front			
Head room	40.8	40.8	40.8
Leg room (max.)	43.9	43.9	43.9
Hip room	62.5	62.5	62.5
Shoulder room	66.7	66.7	66.7
Rear			
Head room		40.3	40.4
Leg room		33.5	43.6
Hip room		64.7	64.7
Shoulder room		65.8	65.9
Total passenger volume (cu. ft.)	64.6	116.0	131.8
Cargo volume behind front row (cu. ft.)	11.6	31.6	52.1

MECHANICAL

Gross Axle Weight Ratings

(GAWR)3 (lbs.) Max. Max. Front Rear F-250 4x2 5,300 6,34 5,600 6,34 F-350 4x2 5,300 6,780 5.600 7.23 F-350 4x2 5,300 10,3 4x4 5.600 9.90 F-450 4x2 5,600 9,900 4x4 5,600 9,900

	Rotor diameter (front/rear) 14.29"/14.29" (F-250/F-3
10	15.39"/15.75" (F-450)
10	Wheels
0	Number of studs -
-	8 (F-250/F-350);
0	10 (F-450)
00	Bolt-circle diameter -
0	6.69" (170-mm) SRW;
0	7.87" (200-mm) F-350 DR
0	8.86" (225-mm) F-450

Brakes

FUEL TANKS

	Gas Engines	Diesel Engine
Regular Cab 8' Box	34-gallon	29-gallon
SuperCab 6.75' Box	34-gallon	29-gallon
SuperCab 8' Box	34-gallon	34-gallon
Crew Cab 6.75' Box	34-gallon	34-gallon
Crew Cab 8' Box	48-gallon	48-gallon

Interior (in.)

ALTERNATORS

Engine	Trim	Standard	Available
6.2L Gas	XL	157-amp	200-amp 240-amp
	XLT, LARIAT, KING RANCH, PLATINUM	200-amp	240-amp
7.3L Gas	XL, XLT, LARIAT, KING RANCH, PLATINUM	240-amp	397-amp
6.7L Diesel	XL	175-amp	240-amp 322-amp 397-amp
	XLT, LARIAT, KING RANCH, PLATINUM	240-amp	332-amp 397-amp
	LIMITED	332-amp	397-amp

Regular Cab SuperCab

SRW = Single Rear Wheel DRW = Dual Rear Wheel

^{1.} Restrictions may apply. See your dealer for details. 2. Inner rear wheels are steel. 3. Rating shown does not include additional suspension upgrade packages. See your dealer for ratings for vehicles with suspension upgrade packages.

TOWING GCWR & Maximum Loaded Trailer Weight Ratings (lbs.) - SAE J2807 Compliant

				Regular Cab			SuperCab™			Crew Cab			
				Conventional			Conventiona	I		Conventiona			
	Engine	Axle Ratio	GCWR	Weight Carrying	Weight Distribution	5th-Wheel/ Gooseneck	Weight Carrying	Weight Distribution	5th-Wheel/ Gooseneck	Weight Carrying	Weight Distribution	5th-Wheel/ Gooseneck	
F-250 SRW 4x2	6.2L Gas	3.73	19,500	13,000	13,300	13,300	13,000	13,000	13,000	12,900	12,900	12,900	
		4.30	22,000	13,000	14,000	15,800	14,000	15,000	15,500	15,000	15,000	15,400	
	7.3L Gas	3.55	21,800	13,000	14,000	15,400	14,000	15,000	15,200	14,900	15,000	15,100	
		4.30	26,000	13,000	14,000	19,500	14,000	15,000	19,300	15,000	15,000	19,200	
	6.7L Diesel	3.31	23,500	14,000	15,000	16,400	15,000	15,000	16,200	15,000	15,000	16,100	
			30,0001	14,000¹	15,200¹	22,8001,2	15,200¹	15,200¹	22,0001,2	18,200¹	18,200¹	21,7001,2	
		3.55	23,500	14,000	15,000	16,400	15,000	15,000	16,200	15,000	15,000	16,100	
			30,000¹	14,000¹	15,200¹	22,8001,2	15,200¹	15,200¹	22,0001,2	18,200¹	18,200¹	21,7001,2	
F-250 SRW 4x4	6.2L Gas	3.73	19,500	12,900	12,900	12,800	12,600	12,600	12,600	12,500	12,500	12,500	
		4.30	22,000	14,000	15,000	15,300	15,000	15,000	15,100	15,000	15,000	15,000	
	7.3L Gas	3.55	21,800	14,000	15,000	15,000	14,700	14,800	14,700	14,700	14,700	14,700	
		4.30	24,900³							15,000³	15,000³	17,200³	
			26,000	14,000	15,000	19,100	15,000	15,000	18,800	15,000	15,000	18,600	
	6.7L Diesel	3.31	23,500	14,000	15,000	16,000	15,000	15,000	15,500	15,000	15,000	14,700	
			30,0001	14,000¹	15,000¹	21,8001,2	20,0001	20,000¹	20,1001,2	20,0001	20,000¹	19,1001,2	
		3.55	23,500	14,000	15,000	16,000	15,000	15,000	15,800	15,000	15,000	15,700	
			30,000¹	14,000¹	15,000¹	21,8001,2	20,000¹	20,000¹	20,1001,2	20,0001	20,000¹	19,100 ^{1,2}	
F-350 SRW 4x2	6.2L Gas	3.73	19,500	13,000	13,200	13,100	12,800	12,800	12,800	12,700	12,700	12,600	
		4.30	23,000	13,000	14,000	16,600	15,000	15,000	16,300	15,000	15,000	16,100	
	7.3L Gas	3.73	23,500	13,000	14,000	17,000	15,000	15,000	16,800	15,000	15,000	16,600	
		4.30	27,500	13,000	14,000	21,000²	15,000	15,000	20,800 ²	15,000	15,000	20,600²	
	6.7L Diesel	3.31/ 3.55	30,000	14,000	15,000	22,800²	15,000	15,000	22,600²	18,200	18,200	22,400²	
F-350 SRW 4x4	6.2L Gas	3.73	19,500	12,700	12,700	12,600	12,400	12,400	12,400	12,300	12,300	12,200	
		4.30	23,000	14,000	15,000	16,100	15,000	15,000	15,900	15,000	15,000	15,700	
	7.3L Gas	3.73	23,500	14,000	15,000	16,600	15,000	15,000	16,300	15,000	15,000	16,200	
		4.30	27,500	14,000	15,000	20,600²	15,000	15,000	20,300²	15,000	15,000	20,200²	
	6.7L Diesel	3.31/ 3.55	30,000	14,000	15,000	22,400²	20,000	20,000	22,200²	20,000	20,000	21,900²	

				Regular Cab			SuperCab			Crew Cab		
				Conventiona	1		Conventiona	I		Conventiona		5th-Wheel/ Gooseneck
	Engine	Axle Ratio	GCWR	Weight Carrying	Weight Distribution	5th-Wheel/ Gooseneck	Weight Carrying	Weight Distribution	5th-Wheel/ Gooseneck	Weight Carrying	Weight Distribution	
-350 DRW 4x2	6.2L Gas	3.73	20,000	13,200	13,200	13,200	12,700	12,700	12,700	12,500	12,500	12,500
		4.30	23,500	16,700	16,700	16,700	16,200	16,200	16,200	16,000	16,000	16,000
	7.3L Gas	3.73	24,000	17,000	17,200	17,200	16,700	16,700	16,700	16,500	16,500	16,500
		4.30	28,000	17,000	21,000	21,200	18,000	20,700	20,700	19,000	20,500	20,500
	6.7L Diesel	3.55	40,000	18,000	21,000	32,400	18,000	21,200	32,000	19,000	21,200	31,800
		4.10	43,400	18,000	21,000	35,750⁴	18,000	21,200	35,4004	19,000	21,200	35,200⁴
-350 DRW 4x4	6.2L Gas	3.73	20,000	12,800	12,800	12,700	12,300	12,300	12,300	12,100	12,100	12,000
		4.30	23,500	16,300	16,300	16,200	15,800	15,800	15,800	15,600	15,600	15,500
	7.3L Gas	3.73	24,000	16,800	16,800	16,700	16,300	16,300	16,300	16,100	16,100	16,000
		4.30	28,000	18,000	20,000	20,700	18,000	20,000	20,300	19,000	20,100	20,000
	6.7L Diesel	3.55	40,000	18,000	20,000	32,000	19,000	21,200	31,600	21,200	21,200	31,300
		4.10	43,400	18,000	20,000	35,4004	19,000	21,200	35,0004	21,200	21,200	34,7004
-450 DRW 4x2	6.7L Diesel	4.30	43,500							24,2005	24,200 ⁵	34,6004
			45,300	21,200 ⁶	21,200 ⁶	37,0004						
-450 DRW 4x4	6.7L Diesel	4.30	43,500							24,2005	24,200 ⁵	32,6004
			45,300	21,200 ⁶	21,200 ⁶	36,4004						

All best-in-class configurations shown **bolded** and in color. Class is Full-Size Pickups over 8,500 lbs. GVWR.

SRW = Single Rear Wheel DRW = Dual Rear Wheel GCWR = Gross Combined Weight Rating

Towing Notes: Trailer tongue (trailer king pin for 5th-wheel towing) load weight should be 10% (15% for 5th-wheel towing) of total loaded trailer weight. Make sure vehicle payload (reduced by option weight) will accommodate trailer tongue (trailer king pin for 5th-wheel towing) load weight and weight of passengers and cargo added to towing vehicle. Addition of trailer tongue (trailer king pin for 5th-wheel towing) load weight and weight of passengers and cargo must not cause vehicle weights to exceed rear GAWR or GVWR. These ratings can be found on the vehicle Safety Compliance Certification Label.

1. Requires available F-250 High-Capacity Trailer Tow Package. 2. Gooseneck tow rating shown. 5th-wheel tow rating limited to 5th-wheel hitch rating of 19,000 lbs. 3. Requires TREMOR™ Off-Road Package. 4. Gooseneck tow rating shown. 5th-wheel tow rating limited to 5th-wheel hitch rating of 32,500 lbs. 5. 50% Weight Distribution setup required. 6. 25% Weight Distribution setup required.

PAYLOAD GVWR & Maximum Payload Weight Ratings (lbs.)

			SuperCa	ıb™	Crew Cab		
	GVWR	141.6" WB	148.0" WB	164.2" WB	159.8" WB	176.0" WB	
F-250	9,900	4,160	3,880	3,770	3,780	3,550	
SRW 4x2	10,000	4,260	3,980	3,870	3,880	3,650	
	10,400	3,850	3,580	3,440	3,460	3,230	
	10,600 ¹	3,940¹					
	10,700¹		3,770¹				
	10,800¹			3,740 ¹	3,750 ¹	3,520 ¹	
F-250	9,900	3,720	3,450	3,360	3,370	3,110	
SRW 4x4	10,000	3,820	3,550	3,460	3,470	3,210	
	10,400	3,430	3,170	3,050	3,060	2,780	
	10,800¹	3,270¹	3,460 ¹	3,310 ¹	3,320 ¹	3,040 ¹	
F-350	10,000	4,060	3,810	3,690	3,650	3,420	
SRW 4x2	10,100	4,160	3,910				
	10,200				3,850		
	10,400			4,090			
	10,500	4,500					
	10,600	3,930	4,350			4,020	

		Regular Cab	llar SuperCab		Crew Cab		
	GVWR	141.6" WB	148.0" WB	164.2" WB	159.8" WB	176.0' WB	
F-350	10,700		3,800		4,290		
SRW 4x2	10,800				3,720		
	10,900			4,540			
	11,000			3,980			
	11,100	4,380				4,460	
	11,200		4,250				
	11,300				4,160		
	11,400			4,320		4,020	
	11,500			4,420		4,120	
F-350	10,000	3,630	3,370	3,260	3,220	2,990	
SRW 4x4	10,400	4,030					
	10,500		3,870				
	10,600				3,820		
	10,800			4,060			
	10,900	4,470				3,890	
	11,000	3,910	4,320				

		Regular Cab	SuperCa	SuperCab		Crew Cab		
	GVWR	141.6" WB	148.0" WB	164.2" WB	159.8" WB	176.0" WB		
F-350	11,100				4,260			
SRW 4x4	11,200				3,700			
	11,300		4,610	4,500	4,460	4,230		
	11,400	4,960	4,020	4,600	3,840	4,320		
	11,500	4,350	4,120	4,700	3,940	4,420		
	11,800			4,970				
	11,900					4,790		
	12,000					4,240		
	12,400					4,630		
F-350	13,000	6,660		6,190		5,960		
DRW 4x2	14,000	7,850 ²		7,190		6,960		
F-350	13,000	6,210		5,770		5,530		
DRW 4x4	14,000	7,210		6,770		6,530		
F-450 DRW 4x2	14,000	6,210				5,630		
F-450 DRW 4x4	14,000	5,900				5,320		

Payload Notes: Maximum payload capabilities are for properly equipped base vehicles with required equipment and a 150-lb. driver and vary based on cargo, vehicle configuration, accessories and number of passengers. See label on door jamb for carrying capacity of a specific vehicle. For additional information, see your Ford Dealer.


REAR AXLES

Engine	Configuration	Standard	Available	
6.2L Gas	F-250/F-350 SRW	3.73 non-limited-slip	3.73 electronic-locking 4.30 electronic-locking	
	F-350 DRW	3.73 limited-slip	4.30 limited-slip	
7.3L Gas	F-250 SRW	3.55 non-limited-slip	3.55 electronic-locking 4.30 electronic-locking	
	F-350 SRW	3.73 electronic-locking	4.30 electronic-locking ³	
	F-350 DRW	3.73 limited-slip	4.30 limited-slip	
6.7L Diesel	F-250/F-350 SRW	3.31 non-limited-slip	3.55 non-limited-slip ³ 3.31 electronic-locking 3.55 electronic-locking ³	
	F-350 DRW	3.55 non-limited-slip	3.55 limited-slip 4.10 limited-slip	
	F-450 DRW	4.30 limited-slip		

ENGINES

	6.2L 2-Valve Gas V8 FFV	7.3L 2-Valve Gas V8 FFV	6.7L Power Stroke® V8 Turbo Diesel
Horsepower	385 hp @ 5,750 rpm	430 hp @ 5,500 rpm	475 hp @ 2,600 rpm
Torque	430 lbft. @ 3,800 rpm	475 lbft. @ 4,000 rpm	1,050 lbft. @ 1,600 rpm
Configuration	SOHC	OHV	OHV (32-valve)
Electronic fuel injection	Sequential multi-port	Port fuel injection	High-pressure common-rail
Induction system	Specially tuned	Naturally aspirated	Single-sequential turbocharger; charged air cooler
Block material	Cast iron	Cast iron	Compacted graphite iron
Valve operation	Roller-rocker shafts	Push rod/rocker arms	Push rod/rocker arms
Camshaft drive	Silent chain	Chain	Gear
Compression ratio	9.8:1	10.5:1	15.8:1
Recommended fuel	Regular unleaded or E85; bi-fuel-capable CNG or propane autogas (requires available upfit)	Regular unleaded	Ultra-low-sulfur diesel or B29 (containing 20% or less biodiesel)

WHEELS



				_		S: STANDARI
			픙	€		O: OPTIONA
		T.	₩.	⋛	9	P: PACKAGEI
	L	LARIAT"	KING RANCH	PLATINUM®	LIMITED	
×	XLT	₹	₹	2	3	
						F-250/F-350 SRW WHEELS/TIRES
S						A. 17" Argent-Painted Steel with Painted Center Cap
0						B. 18" Argent-Painted Steel with Painted Center Cap (F-350)
P	S					C. 18" Cast-Aluminum with Bright Center Cap (included in STX® Package)
	P	P				D. 18" Chrome-Like PVD Aluminum with Bright Center Cap (included in XLT Premium and Chrome Packages)
		P	P	P		E. 18" Low-Gloss Black-Painted Aluminum with Black Center Cap (included in TREMOR™ Off-Road Package)
		S				F. 18" Bright-Machined Cast-Aluminum with Bright Center Cap
	P	P				G. 20" High-Gloss Black Premium Painted Aluminum with Black Center Cap (included in Black Appearance Package)
		0				H. 20" Cast-Aluminum with Bright Center Ornament (4x4)
		0	P			 20" Chrome-Like PVD Aluminum with Bright Center Cap³ (requires 4x4 and Chrome Package on LARIAT; included in KING RANCH Chrome Package with KING RANCH Center Cap)
			S			J. 20" Bright-Machined Cast-Aluminum with KING RANCH Center Cap
				S		K. 20" Polished Aluminum with Bright Center Cap
					S	L. 20" Polished Aluminum with Bright Center Cap
S						LT245/75Rx17E BSW all-season tires
0						LT245/75Rx17E BSW all-terrain tires
0						LT265/70Rx17E OWL all-terrain tires
0	S	S				LT275/65Rx18E BSW all-season tires ³
0	0	0				LT275/70Rx18E BSW all-terrain tires ³ (4x4)
0	0	0				LT275/70Rx18E OWL all-terrain tires³ (4x4) (XL requires STX Package)
	P	0	S	S	S	LT275/65Rx20E OWL all-terrain tires (4x4) (included in Black Appearance Package
		P	P	P		LT285/75Rx18E BSW 35" off-road tires (included in TREMOR Off-Road Package
						F-350 DRW WHEELS/TIRES
S	S					M. 17" Argent-Painted Steel without Center Cap
0	0					N. 17" Stainless Steel Covers, Front and Rear ³ (requires steel wheels)
0	0	S	S	S	S	 17" Polished Forged-Aluminum⁴ with Bright Center Cap (includes KING RANCH Center Cap on KING RANCH)
S	S	S	S	S	S	LT245/75Rx17E BSW all-season tires
0	0	0	0	0	0	LT245/75Rx17E BSW all-terrain tires
	0	0	0	0	0	LT245/75Rx17E OWL all-terrain tires (BSW rear inner tires)
						F-450 DRW WHEELS/TIRES
S	S	S	S	S	S	P. 19.5" Polished Forged-Aluminum ⁴ with Bright Center Cap (includes KING RANCH Center Cap on KING RANCH)
S	S	S	S	S	S	225/70Rx19.5G BSW traction tires
_						


S: STANDARD

All best-in-class configurations shown **bolded** and in color. Class is Full-Size Pickups over 8,500 lbs. GVWR.

SRW = Single Rear Wheel DRW = Dual Rear Wheel WB = Wheelbase GVWR = Gross Vehicle Weight Rating Horsepower, torque and payload are independent attributes and may not be achieved simultaneously.

1. Requires available F-250 High-Capacity Trailer Tow Package. 2. Requires available F-350 Gas Heavy-Duty Payload Package. 3. Restrictions may apply. See your dealer for details. 4. Inner rear wheels are steel.

EXTERIOR & INTERIOR



Colors are representative only. See your dealer for actual paint/trim options.

1. Additional charge. 2. Stone Gray and Carbonized Gray Two-Tone are optional on LARIAT. 3. Stone Gray Two-Tone is standard on KING RANCH.








5 Baja Vinyl Bolster/Leather Insert LARIAT

	XL	STX®	XLT	XLT BLACK APPEARANCE	LARIAT ^{TM2}	LARIAT BLACK APPEARANCE	KING RANCH®3	KING RANCH MONOCHROMATIC	PLATINUM®	LIMITED
Agate Black Metallic	1 2	1 2	3	3	4 5	4	6	6	7 8	9
Iconic Silver Metallic	1 2	1 2	3		4 5	4			7 8	9
Oxford White	1 2	1 2	3	3	4 5		6	6		
Carbonized Gray Metallic	1 2	1 2	3	3	4	4			7 8	9
Race Red	1 2	1 2	3	3	4 5					
Stone Gray Metallic	1 2	1 2	3		4 5			6		9
Antimatter Blue Metallic	1 2	1 2	3		4 5	4	6	6	7 8	
Atlas Blue Metallic	1 2	1 2	3		4 5	4			7 8	9
Rapid Red Metallic Tinted Clearcoat ¹			3		4 5	4	6	6	7	9
Star White Metallic Tri-Coat ¹					4 5	4	6	6	7 8	9



- **A.** Stowable loading ramps
- **C.** 5th-wheel hitch kits
- E. Sports/ladderrack1
- **G.** 360-Degree Dual Beacon LED warning strobes^{1,2}

- **B.** Floor liners
- D. Dash cam systems¹
- F. In-vehicle safe¹
- **H.** Bed tray

Ford Credit.® Get the ride you want. Whether you plan to lease or buy, Ford Credit has the option that's right for you. Ask your Ford Dealer for details or visit us online at ford.com/finance.

Ford Insure. Insurance that lets you earn discounts for safe driving, offering a maximum discount of 40% off your auto insurance. Ford Insure works with your 2022 Super Duty® to gauge driving habits and calculate a discount based on how you drive. Visit fordinsure.com to learn more.

American Road Services Company LLC (a Ford affiliate) is the licensed insurance agency offering Ford Insure and is underwritten by Nationwide Mutual Insurance Company and affiliates. Home Office: Columbus, OH. Ford Motor and Ford Credit are not insurance companies or agents. Subject to underwriting guidelines, review and approval. Details and availability varies; program criteria differ in California. Discounts do not apply to all coverage elements; actual savings vary by state, coverage selections, rating factors and policy changes.

Ford Licensed Accessories (FLA) are warranted by the accessory manufacturer's warranty. FLA are designed and developed by the accessory manufacturer and have not been designed or tested to Ford Motor Company engineering requirements. Contact your Ford Dealer for details and/or a copy of all limited warranties.

Ford Original Accessories. They're warranted for whichever provides you the greatest benefit: 24 months/unlimited mileage, or the remainder of your Bumper-to-Bumper 3-year/36,000-mile (whichever comes first) New Vehicle Limited Warranty.

Ford Protect™ Extended Service Plans. Whether you purchase or lease your Ford vehicle, insist on genuine Ford Protect extended service plans. Ford Protect has a variety of plans to give you peace-of-mind protection whether you want vehicle component or maintenance coverage. Plus, they are fully backed by Ford and honored at all Ford dealerships in the U.S., Canada and Mexico. When you visit your dealer, insist on genuine Ford Protect extended service plans.

New Vehicle Limited Warranty. We want your Ford F-Series Super Duty pickup ownership experience to be the best it can be. Under this warranty, your new vehicle comes with 3-year/36,000-mile bumper-to-bumper coverage (whichever comes first), 5-year/60,000-mile Powertrain Warranty coverage (whichever comes first), 5-year/60,000-mile safety restraint coverage (whichever comes first), and 5-year/unlimited-mile corrosion perforation (aluminum panels do not require perforation) coverage (whichever comes first) – all with no deductible. The Ford 6.7L Power Stroke® diesel engine gets 5-year/100,000-mile warranty coverage (whichever comes first). Please ask your Ford Dealer for a copy of this limited warranty.

Roadside Assistance. Covers your vehicle for 5 years or 60,000 miles (whichever comes first), so you have the security of knowing that help may be only a phone call away should you run out of fuel, lock yourself out of the vehicle or need a winch back to a paved road, a battery jump start or towing. Your Ford Dealer can provide complete details on all of these advantages.

FORD TELEMATICS™ ESSENTIALS ^{3,4} is our complimentary software solution that has an intuitive, easy-to-read dashboard providing valuable insights about your fleet vehicles. To take advantage of this complimentary offer, sign up today at fleetaccount.ford.com/customer-signup.

AVAILABLE FORD TELEMATICS Fleet Management Software^{4,5} lets you monitor where your vehicles go, how they're used, how well they're running and more. These insights can give you more time to focus on the rest of your business. Or use available Ford Data Services^{TM4,5} to access data through your business system or other telematics service providers. We can help you get the data you need the way you prefer. Learn more at **commercial solutions.ford.com**.

1. Ford Licensed Accessory. 2. Check local laws for use. 3. Available on Ford vehicles with embedded modem. Requires modem activation and agreement to digital terms and conditions. Complimentary access will exist for the life of the vehicle or the life of the product. 4. Connected service and features, and access to vehicle data depend on subscription and compatible AT&T network availability. Evolving technology/cellular networks/vehicle capability may limit functionality and prevent operation of connected features. 5. Available on vehicles with embedded modem or equipped with plug-in device (PID). Requires modem activation. Ford Telematics and Ford Data Services are subscription services subject to agreement to FSM terms and conditions. Subscription subject to monthly charge. Subject to OFAC and credit check for subscription eligibility.

Ford and Oval Device, 911 Assist, Active Motion, AdvanceTrac, AppLink, BLIS, BoxLink, Built Ford Proud, Built Ford Tough, F-Series, Ford Co-Pilot360, Ford Credit, Ford Data Services, Ford Protect, Ford Telematics, FordPass, FordPass. Built to Keep You Moving., FX4, Hill Descent Control, Intelligent Oil-Life Monitor, LARIAT, MyKey, PLATINUM, Power Stroke, PowerScope, Pro Trailer Backup Assist, Roll Stability Control, RSC, Safety Canopy, SecuriCode, SecuriLock, SelectShift, SOS Post-Crash Alert System, STX, Super Duty, SuperCab, SYNC, TorqShift, Tough Bed, Trail Control, TREMOR and related marks are trademarks of Ford Motor Company.

Apple CarPlay and iPhone are trademarks of Apple Inc., registered in the U.S. and other countries. BANG & OLUFSEN and B&O are registered trademarks of Bang & Olufsen Group. Licensed by Harman Becker Automotive Systems Manufacturing Kft. All rights reserved. Android Auto is a trademark of Google LLC. HD Radio is a proprietary trademark of iBiquity Digital Corporation. King Ranch is a registered trademark of King Ranch is a registered trademark of Werner Co.

Comparisons based on competitive models (class is Full-Size Pickups over 8,500 lbs. GVWR), publicly available information and Ford certification data at time of release. Vehicles may be shown with optional and aftermarket upfit equipment. Features may be offered only in combination with other options or subject to additional ordering requirements/limitations. Dimensions and capacity ratings shown may vary due to optional features and/or production variability. Information is provided on an "as is" basis and could include technical, typographical or other errors. Ford makes no warranties, representations, or guarantees of any kind, express or implied, including but not limited to, accuracy, currency, or completeness, the operation of the information, materials, content, availability, and products. Ford reserves the right to change product specifications, pricing and epithement at any time without incurring obligations. Your Ford Dealer is the best source of the most up-to-date information on Ford vehicles. Body manufacturers are responsible for compliance certification of the completed vehicle. The Ford New Vehicle Limited Warranty and any government certification made by Ford shall cover only the vehicle as manufactured by Ford and shall not extend to any addition, modification or change of or to the vehicle by the Ford Authorized Pool Account.





From day one, we had the future in mind. And over 118 years later, we continue that tradition of innovation. Ford Co-Pilot360™ Technology is helping push us closer to autonomous driving. The latest generation of voice-activated SYNC® fosters untethered communication. And our fully electric vehicles – the all-new 2022 Ford F-150 Lightning® pickup and the Mustang Mach-E® SUV – are charging across America.

We've always had our mind on the future. Now we're building it.

22FSDPDF ©2021Ford Motor Company





Meet FordPass.™ The app that lets you access complimentary remote features including start/stop and lock/unlock,¹ monitor your fuel level and oil life,² and puts Rewards, Roadside Assistance³ and more in the palm of your hand.



or visit FordPass.com

Data rates may apply.

1. Remote lock/unlock requires power door locks. 2. FordPass Connect, the FordPass App, and complimentary Connected Service are required for remote features (see FordPass Terms for details). Connected service and features depend on compatible AT&T network availability. Evolving technology/cellular networks/vehicle capability may limit functionality and prevent operation of connected features. Connected service excludes Wi-Fihotspot. 3. Roadside Assistance is included for certain owners and available to everyone for a per-service fee. Ford reserves the right to change program details without obligations. Ford Roadside Assistance is a complimentary offering to all Ford owners for up to 5 years or 60.000 miles (from the date of sale), whichever comes first.

